Scotiabank...

GLOBAL ECONOMICS

THE GLOBAL WEEK AHEAD

August 19, 2024

Contributors

Derek Holt

VP & Head of Capital Markets Economics Scotiabank Economics 416.863.7707 derek.holt@scotiabank.com

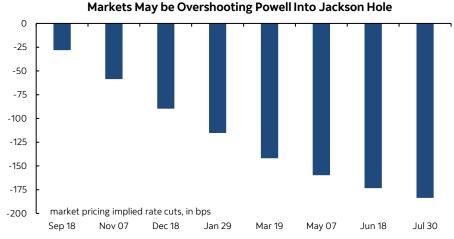
With thanks for research support from: Jaykumar Parmar.

Next Week's Risk Dashboard

- Powell to reaffirm September cut pricing...
- ...but subsequent market pricing may be too dovish
- Harris riding a DNC peak on light policy substance
- Canadian core CPI to inform reaccelerating trend
- Canada on nationwide rail strike watch
- Global PMIs on tap
- Canadian data focused on retail sales
- US data focused on housing softness
- ECB watchers focused on wage report
- Sweden's Riksbank to deliver a second rate cut
- Turkey's central bank to hold
- BoK, BI and BoT expected to hold
- Chinese lending rates expected to be unchanged
- A pair of LatAm GDP updates
- Other potential Jackson Hold speakers and interviews

Powell May Not be Dovish Enough for Markets	
• Introduction	2
US—Powell's Speech to be Key	2–3, 5–6
Powell to Tee Up September but Fall Short of Market Pricing Thereafter	2
Could a DNC Peak Follow the RNC Peak?	2–3
Light US Data Focused on Housing, PMIs	3
Canada—CPI in Focus, On Strike Watch	3
Europe—ECB's Wages to Inform ECB Policy Pricing	3–4
Asia-Pacific—A Trio of Central Bank Decisions	4
Latin America—GDP Updates and Fed-Watching	4
FORECASTS & DATA	
Key Indicators	A1-A2
Global Auctions Calendar	А3
Events Calendar	A4
Global Central Bank Watch	A5

Chart of the Week



Sources: Scotiabank Economics, Bloomberg.

Chart of the Week: Prepared by: Jaykumar Parmar, Economic Analyst.

Powell May Not be Dovish Enough for Markets

This is a truncated version of the Global Week Ahead given that I was on vacation. It will highlight expected developments by region sans any special topics.

US—POWELL'S SPEECH TO BE KEY

The Kansas City Federal Reserve's annual Jackson Hole Economic Policy Symposium will stand out as the week's major focal point. This year's theme is "Reassessing the Effectiveness and Transmission of Monetary Policy." The agenda, including the full list of presenters, will be released on Thursday evening and then two days of presentations will unfold. We'll receive a fuller list of attendees over the week. Also watch for customary interviews from various global officials from the sidelines throughout this week.

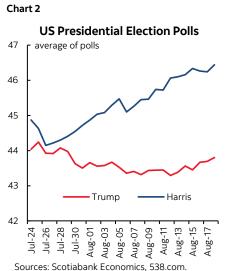
Powell to Tee Up September but Fall Short of Market Pricing Thereafter

Chair Powell delivers the main event at JH when he speaks on the economic outlook on Friday at 10amET. After another dovish core CPI reading that met expectations and makes it three in a row (chart 1), I fully expect him to reaffirm market pricing for a quarter-point rate cut on September 18th possibly by invoking reference to how it will 'soon' be appropriate to begin easing. I don't expect him to sound as—let alone more—dovish than what is generously priced by way of 100bps of cuts by year-end which seems like it's overshooting. He'll likely defer that part of forward guidance to the Committee's refreshed September dot plot. He'll likely signal that the Committee has ticked the box for having 'greater confidence' that inflation is under control. I don't expect him to ring alarm bells on the labour market and instead expect him to reinforce references to ongoing rebalancing away from excess demand for labour while being prepared to act if the job market further deteriorates. He'll likely repeat references to the need to proceed gradually, balancing the risks of being too restrictive for too long against prematurely easing too rapidly in light of history's cautions against doing so. Barring unforeseen shocks and severe market dysfunction, the message of the day is likely to hinge on one word: gradual.

I've placed eight charts at the back of this publication that show the effects of Jackson Hole on various market metrics after the first full day of proceedings and also after the second day that spills over into Monday following the symposium's conclusion over the weekend. In general, there are more small rather than big moves outside of key turning points and it may be difficult for Powell to make this year's symposium as impactful as some of the ones that have really moved markets in the past.

Could a DNC Peak Follow the RNC Peak?

With Trump's election chances slipping away (charts 2, 3), the focus shifts to the Democratic National Convention (DNC) that commences tonight through to Thursday in Chicago. So what. The Harris and Walz



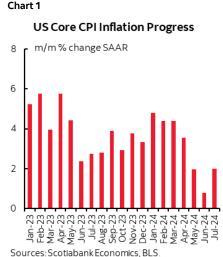
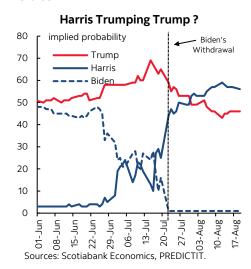


Chart 3



ticket is already set. The list of speakers reads like a list of relics from the party's past including both Clintons and both Obamas. We may get further details on the policy platform after parts of it have been shared in bits and pieces.

Her plans are not terribly inspiring thus far. Harris plans to build three million more homes which feels like it takes a page from the Trudeau administration's plan north of the border which itself is laughably unachievable. Her threats against price gouging please the left wing but is just soap box politics and bad economics, yet her openness to capping prices and raising wage floors flunks Econ 101. Exempting taxes on tips is silly, unfair to folks who pay their taxes regardless of the source of income, distorting, but generally small potatoes from a fiscal deficit standpoint. Her plan to raise the Federal minimum wage is costly and keeps the pressure on inflation risk. Expanding child tax credits to

US\$6k/child is costly with probably very little effect on birth rates. Harris is under little pressure to reveal a broader platform because she's currently riding on momentum effects. I remain of the opinion that her chameleon ways remain very much oriented toward a highly interventionist, big government policy bias while her stance on trade is biased toward protectionist environmental and labour distortions.

Light US Data Focused on Housing, PMIs

US data risk will be light and follows the release of minutes to the July FOMC meeting on Wednesday. The annual benchmark revisions to nonfarm payrolls may attract fleeting attention on Wednesday. S&P PMIs for August (Thursday) will be part of a global wave of PMI updates. Existing (Thursday) and new (Friday) home sales will be updated and may stabilize against a weakening trend.

CANADA—CPI IN FOCUS, ON STRIKE WATCH

Canada updates CPI for July on Tuesday. I've estimated a 0.5% m/m NSA rise and slight downtick to 2.6% y/y. However, after two months of reacceleration (chart 4), the key will be whether a third

month of upside pressure in m/m SAAR measures of trimmed mean and weighted median CPI occurs. That is impossible to estimate in advance given the limited data and high sensitivity of the readings to the distribution of price changes. The reading probably matters little to the BoC that appears intent on delivering meaningful easing before potentially reassessing.

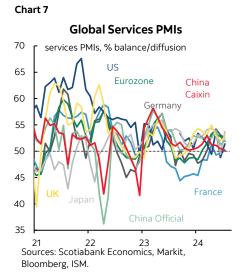
It's unclear whether BoC officials will attend Jackson Hole and in what capacity.

Canada is on strike-watch. Again. The country has been crippled by large scale and widespread strikes in the private and public sectors since the Spring of 2023 and this week could amplify the risks to economic indicators once again. Watch for further developments on the path toward what appears to be likely strikes at CN and CP rail this week unless some last minute arrangement can be struck.

A pair of retail sales estimates arrive on Friday just before Powell speaks which means they'll capture only a few minutes of market attention if that. Statcan provided earlier guidance that June's nominal sales were down -0.3% m/m SA, but this estimate is typically subject to high revision risk and was based on only half of the available survey sample. More important will be details for June like volumes, plus advance guidance for July's tracking.

The BoC is supposed to refresh its Senior Loan Officer Survey including measures of credit tightening on Monday but it seems to be delayed.

Chart 5 **ECB's Indicator of Negotiated Wage Rates** 5.0 % annual rate of change, NSA 4.5 4 O 3.5 3.0 2.5 2.0 1.5 1.0 0.5 0.0 06 08 10 12 14 16 18 20 Sources: Scotiabank Economics, European Central Bank (ECB)



BoC's Preferred Core Measures 10 m/m %, SAAR Core CPI - Median

Sources: Scotiabank Economics, Statistics Canada.

23

Chart 6 ECB Measure of Inflation Expectations

Trim

22

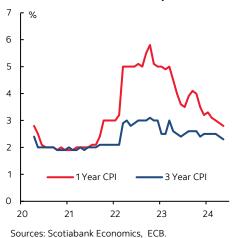
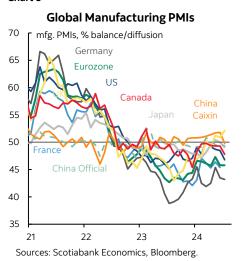


Chart 8

3

2



EUROPE—ECB'S WAGES TO INFORM ECB POLICY PRICING

Markets are priced for another ECB rate cut on September 12th and gradual further easing that may be informed by Thursday's release of negotiated wages for Q2 in light of the ongoing hot trend (chart 5).

The ECB's measures of 1- and 3-year inflation expectations in July will likely remain averaging around 2½% when we get the figures on Friday (chart 6).

BoE Governor Bailey speaks at Jackson Hole on Friday at 11amET and hence right after Powell.

Eurozone and UK PMIs for August will be refreshed on Thursday as part of the week's global wave of PMI updates that will inform growth tracking, supply chain developments and price pressures (charts 7, 8).

Sweden's Riksbank is expected to deliver its second rate cut of the cycle tomorrow after the first cut in May. That will bring the policy rate down to 3.5%.

Turkey's central bank is expected to extend its policy rate hold at 50% tomorrow.

ASIA-PACIFIC—A TRIO OF CENTRAL BANK DECISIONS

Three central bank decisions will pair up with refreshed PMIs to dominate local market risk beyond spillover effects of global developments such as the Fed's symposium.

China's 1- and 5-year Loan Prime Rates are expected to remain unchanged tonight.

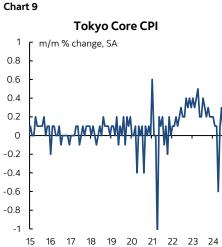
Each of the Bank of Thailand (Wednesday), Bank Indonesia (Wednesday) and Bank of Korea (Thursday) are expected to remain on hold. In addition to domestic developments, each central bank may wish to hear what Powell has to say and to observe the market reactions particularly in terms of FX.

PMIs will be updated by Australia (Wednesday), India (Thursday) and Japan (Thursday). Japan also updates its national CPI measure on Thursday that tends to reveal little beyond the already known soft m/m SA Tokyo measure (chart 9) and hence should pose little risk to carry trade pricing.

LATIN AMERICA—GDP UPDATES AND FED-WATCHING

Spillover market effects from the Fed's retreat and light local data will dominate.

Chilean Q2 GDP landed at -0.6% q/q SA on Monday morning and in line with expectations but with a mild upward revision to 2.1% q/q SA for Q1 (from 1.9%). Peru's Q2 GDP report (Friday) is expected to further accelerate to over 3% y/y.



Sources: Scotiabank Economics, Ministry of Internal Affairs and Communications.





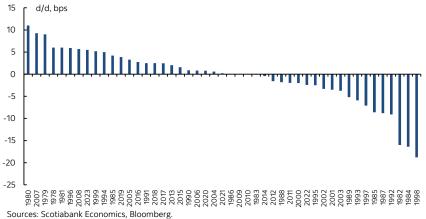


Chart 11

Second Day of Jackson Hole - US Treasury 2 Yr

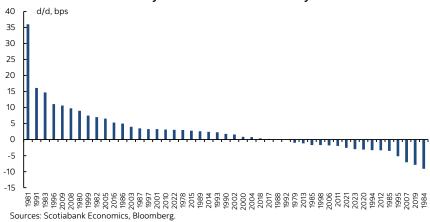


Chart 12

First Day of Jackson Hole - US Treasury 10 Yr

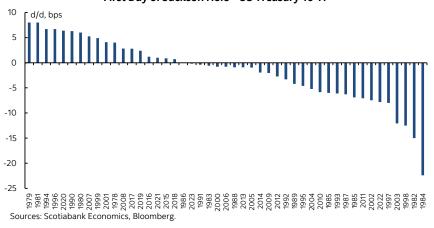
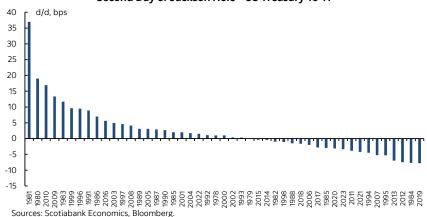


Chart 13

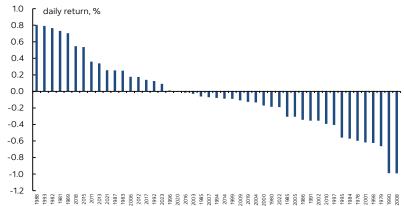
Second Day of Jackson Hole - US Treasury 10 Yr



6



Chart 14 First Day of Jackson Hole - DXY August 19, 2024



Sources: Scotiabank Economics. Bloomberg.

Chart 15

Second Day of Jackson Hole - DXY

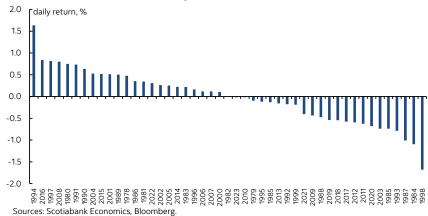


Chart 16

First Day of Jackson Hole - S&P

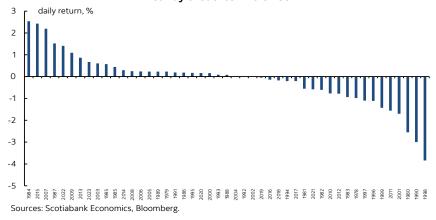
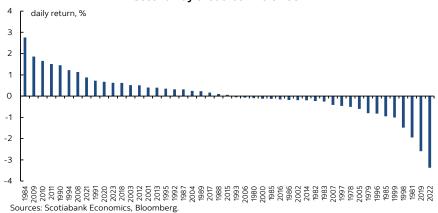


Chart 17

Second Day of Jackson Hole - S&P



Key Indicators for the week of August 19 – 23

NORTH AMERICA

Country	Date	<u>Time</u>	<u>Indicator</u>	<u>Period</u>	BNS	Consensus	<u>Latest</u>
US	08-19	10:00	Leading Indicators (m/m)	Jul		-0.4	-0.6
MX	08-20	08:00	Retail Sales (INEGI) (y/y)	Jun		-2.0	0.3
CA	08-20	08:30	Core CPI - Median (y/y)	Jul		2.5	2.6
CA	08-20	08:30	Core CPI - Trim (y/y)	Jul		2.8	2.9
CA	08-20	08:30	CPI, All items (m/m)	Jul	0.5	0.4	-0.1
CA	08-20	08:30	CPI, All items (y/y)	Jul	2.6	2.5	2.7
CA	08-20	08:30	CPI, All items (index)	Jul		162.0	161.4
CA	08-20	08:30	Core CPI - Common (y/y)	Jul			2.3
CA	08-20	08:30	CPI SA, All items (m/m)	Jul			0.1
US	08-21	07:00	MBA Mortgage Applications (w/w)	Aug 16			16.8
CA	08-21	08:30	IPPI (m/m)	Jul		-0.5	0.0
CA	08-21	08:30	Raw Materials Price Index (m/m)	Jul		-0.8	-1.4
MX	08-22	08:00	Bi-Weekly Core CPI (% change)	Aug 15		0.2	0.1
MX	08-22	08:00	Bi-Weekly CPI (% change)	Aug 15		0.1	0.1
MX	08-22		GDP (q/q)	2Q F		0.2	0.2
MX	08-22	08:00	GDP (y/y)	2Q F		2.2	2.2
MX	08-22	08:00	Global Economic Indicator IGAE (y/y)	Jun		-0.2	1.6
US	08-22	08:30	Initial Jobless Claims (000s)	Aug 17	230	232.0	227.0
US	08-22	08:30	Continuing Claims (000s)	Aug 10	1870	1869.0	1864.0
US	08-22	10:00	Existing Home Sales (mn a.r.)	Jul	4.0	3.9	3.9
US	08-22	10:00	Existing Home Sales (m/m)	Jul	2.8	1.0	-5.4
CA	08-23	08:30	Retail Sales (m/m)	Jun	-0.3	-0.3	-0.8
CA	08-23	08:30	Retail Sales ex. Autos (m/m)	Jun		-0.3	-1.3
US	08-23	10:00	New Home Sales (000s a.r.)	Jul	620	625.0	617.0

EUROPE

Country	<u>Date</u>	<u>Time</u>	<u>Indicator</u>	<u>Period</u>	Consensus	Latest
GE	08-20	02:00	Producer Prices (m/m)	Jul	0.2	0.2
SW	08-20	03:30	Riksbank Interest Rate (%)	Aug 20	3.50	3.75
EC	08-20	04:00	Current Account (€ bn)	Jun		28.9
ΙΤ	08-20	04:30	Current Account (€ mn)	Jun		2077.7
EC	08-20		CPI (m/m)	Jul F	0.0	0.0
EC	08-20	05:00	CPI (y/y)	Jul F	2.6	2.6
EC	08-20	05:00	Euro zone Core CPI Estimate (y/y)	Jul F	2.9	2.9
TU	08-20	07:00	Benchmark Repo Rate (%)	Aug 20	50.00	50.00
UK	08-21	02:00	PSNB ex. Interventions (£ bn)	Jul	1.5	14.5
UK	08-21	02:00	Public Finances (PSNCR) (£ bn)	Jul		6.6
UK	08-21	02:00	Public Sector Net Borrowing (£ bn)	Jul	0.4	13.6
NO	08-22	02:00	GDP (q/q)	2Q		0.20
FR	08-22	03:15	Manufacturing PMI	Aug P	44.5	44.0
FR	08-22	03:15	Services PMI	Aug P	50.3	50.1
GE	08-22	03:30	Manufacturing PMI	Aug P	43.4	43.2
GE			Services PMI	Aug P	52.3	52.5
EC			Composite PMI	Aug P	50.1	50.2
EC	08-22	04:00	Manufacturing PMI	Aug P	45.8	45.8
EC	08-22	04:00	Services PMI	Aug P	51.7	51.9
UK	08-22	04:30	Manufacturing PMI	Aug P	52.2	52.1
UK	08-22	04:30	Services PMI	Aug P	52.8	0.1
EC	08-22	10:00	Consumer Confidence	Aug P	-12.6	-13.0
UK	08-22	19:01	GfK Consumer Confidence Survey	Aug	-12.0	-13.0

Forecasts at time of publication. Sources: Bloomberg, Scotiabank Economics.



Key Indicators for the week of August 19 – 23

ASIA PACIFIC

Country	<u>Date</u>		<u>Indicator</u>	Period	Consensus	<u>Latest</u>
JN	08-18	19:50	Machine Orders (m/m)	Jun	0.9	2.1
TH			GDP (q/q)	2Q	1.0	0.8
TH	08-18	22:30	GDP (y/y)	2Q	2.2	2.3
MA	08-19	00:00	Exports (y/y)	Jul	9.0	12.3
MA	08-19	00:00	Imports (y/y)	Jul	14.4	25.4
MA	08-19	00:00	Trade Balance (MYR bn)	Jul	13.3	6.4
PH	08-19	02:42	Balance of Payments (US\$ mn)	Jul		62.0
SK	08-19	17:00	Consumer Confidence Index	Aug		103.6
NZ	08-19	18:45	Trade Balance (NZD mn)	Jul		699.0
NZ			Exports (NZD bn)	Jul		6170.0
NZ	08-19	18:45	Imports (NZD bn)	Jul		5470.0
CH	08-19	21:00	PBoC Loan Prime Rate 1-Year (%)	Aug 20	3.35	3.35
TA	08-20	04:00	Export Orders (y/y)	Jul	2.7	3.1
TA	08-20	04:20	Current Account Balance (US\$ mn)	2Q		29111.0
HK	08-20	04:30	CPI (y/y)	Jul	1.6	1.5
SK	08-20	17:00	Business Survey- Manufacturing	Sep		72.0
SK	08-20	17:00	Business Survey- Non-Manufacturing	Sep		72.0
SK	08-20	17:00	PPI (y/y)	Jul		2.5
JN	08-20	19:50	Merchandise Trade Balance (¥ bn)	Jul	-350.0	224.0
JN	08-20	19:50	Adjusted Merchandise Trade Balance (¥ bn)	Jul	- 744.9	-816.8
JN	08-20	19:50	Merchandise Trade Exports (y/y)	Jul	11.5	5.4
JN			Merchandise Trade Imports (y/y)	Jul	14.6	3.2
TH	08-21	03:00	BoT Repo Rate (%)	Aug 21	2.50	2.50
ID	08-21	03:20	BI 7-Day Reverse Repo Rate (%)	Aug 21	6.25	6.25
SK	08-21	20:00	BoK Base Rate (%)	Aug 22	3.50	3.50
JN	08-21	20:30	Markit/JMMA Manufacturing PMI	Aug P		49.1
ID			Current Account Balance (US\$ mn)	2Q	-2408.0	-2161.0
MA	08-22	00:00	CPI (y/y)	Jul	2.1	2.0
JN	08-22	02:00	Machine Tool Orders (y/y)	Jul F		8.4
MA	08-22	03:00	Foreign Reserves (US\$ bn)	Aug 15		114.7
TA	08-22	04:00	Unemployment Rate (%)	Jul	3.3	3.3
NZ	08-22	18:45	Retail Sales Ex Inflation (q/q)	2Q	-0.9	0.5
JN			National CPI (y/y)	Jul	2.7	2.8
SI			CPI (m/m)	Jul	-0.1	-0.2
SI	08-23	01:00	CPI (y/y)	Jul	2.5	2.4
JN	08-23	01:30	Nationwide Department Store Sales (y/y)	Jul		14.0
TH			Foreign Reserves (US\$ bn)	Aug 16		232.2
TA	08-23	04:00	Industrial Production (y/y)	Jul	12.2	13.2

LATIN AMERICA

Country	<u>Date</u>	<u>Time</u>	Indicator	Period	BNS	S Consens	us Latest
CL	08-19	08:30	GDP (q/q)	2Q		-0.6	-0.6
CL	08-19	08:30	GDP (y/y)	2Q		1.6	1.6
PF	08-23	10.00	GDP (v/v)	20		3.6	1 4

Forecasts at time of publication. Sources: Bloomberg, Scotiabank Economics.



Global Auctions for the week of August 19 – 23

NORTH AMERICA

Country	Date	<u>Time</u>	<u>Event</u>
CA	08-21	12:00	Canada to Sell C\$5 Billion of 3.25% 2034 Bonds
US	08-21	13:00	U.S. To Sell USD16 Bln 20-Year Bonds
US	08-22	13:00	U.S. To Sell USD8 Bln 30-Year TIPS Reopening

EUROPE

Country	Date	<u>Time</u>	<u>Event</u>
GE	08-20	05:30	Germany Calls for Bids on Auction of 2.3% 2033 Bonds
GE	08-20	05:30	Germany Calls for Bids on Auction of 0% 2050 Bonds
DE	08-21	04:15	Denmark to Sell 2.25% 2033 Bonds
UK	08-21	05:00	U.K. to Sell GBP3.75 Billion of 3.75% 2027 Bonds
NO	08-21	05:00	Norway to Sell 3.625% 2039 Bonds
NO	08-21	05:00	Norway to Sell 2.125% 2032 Bonds
GE	08-21	05:30	Germany to Sell EU4.5 Billion of 2.6% 2034 Bonds
IC	08-23	07:00	Iceland to Sell Bonds

ASIA PACIFIC

Country	Date	<u>Time</u>	<u>Event</u>
JN	08-19	23:35	Japan to Sell 20-Year Bonds
AU	08-20	21:00	Australia to Sell A\$800 Million 3% 2033 Bonds
CH	08-20	22:35	China to Sell 45 Billion Yuan 2054 Bonds
AU	08-22	21:00	Australia to Sell A\$700 Million 2.75% 2028 Bonds
CH	08-22	22:35	China Plans to Sell 10 Year Bonds
CH	08-22	22:35	China to Sell 130 Billion Yuan 2034 Bonds

LATIN AMERICA

<u>Country</u> <u>Date</u> <u>Time</u> <u>Event</u> No Scheduled Auctions

Sources: Bloomberg, Scotiabank Economics.



Events for the week of August 19 – 23

NORTH AMERICA

Country	<u>Date</u>	<u>Time</u>	<u>Event</u>
US	08-19	09:15	Fed's Waller Gives Welcoming Remarks
US	08-20	13:35	Fed's Bostic on Innovating for Inclusion
US	08-20	14:45	Fed's Barr Speaks on Cybersecurity
US	08-21	14:00	FOMC Meeting Minutes
MX	08-22	11:00	Central Bank Monetary Policy Minutes
US	08-23	10:00	Fed's Powell Speaks on Economic Outlook

EUROPE

Country	Date	<u>Time</u>	Event
EC	08-19	17:30	ECB's Rehn Speaks
SW	08-20	03:30	Riksbank Policy Rate
SZ	08-20	05:30	SNB President Thomas Jordan Speaks in Schwyz
IC	08-21	04:30	7-Day Term Deposit Rate
EC	08-21	07:00	ECB's Panetta Speaks in Rimini
NO	08-22	04:00	Norges Bank 3Q Expectations Survey
EC	08-22	05:00	ECB Publishes Euro Area Negotiated Wages Indicator for Q2 202
EC	08-22	07:30	ECB Publishes Account of July Rate Decision
EC	08-23	04:00	ECB 1 Year CPI Expectations
EC	08-23	04:00	ECB 3 Year CPI Expectations
UK	08-23	11:00	BOE Governor Andrew Bailey speaks in Jackson Hole

ASIA PACIFIC

Country	Date	<u>Time</u>	<u>Event</u>
NZ	08-19	19:00	RBNZ Deputy Hawkesby Speaks
CH	08-19	21:00	5-Year Loan Prime Rate
CH	08-19	21:00	1-Year Loan Prime Rate
AU	08-19	21:30	RBA Minutes of Aug. Policy Meeting
TH	08-21	03:00	BoT Benchmark Interest Rate
ID	08-21	03:20	BI-Rate
SK	08-21	00:00	BOK Base Rate

LATIN AMERICA

Country	<u>Date</u>	<u>Time</u>	<u>Event</u>
MX	08-22	11:00	Central Bank Monetary Policy Minutes
PY	08-22		Monetary Policy Rate

Sources: Bloomberg, Scotiabank Economics.



Global Central Bank Watch

NORTH AMERICA

Rate	Current Rate	Next Meeting	Scotia's Forecasts	Consensus Forecasts
Bank of Canada – Overnight Target Rate	4.50	September 4, 2024	4.25	4.50
Federal Reserve – Federal Funds Target Rate	5.50	September 18, 2024	5.25	5.25
Banco de México – Overnight Rate	10.75	September 26, 2024	N/A	10.75

EUROPE

<u>Rate</u> European Central Bank – Refinancing Rate	Current Rate 4.25	Next Meeting September 12, 2024	Scotia's Forecasts 4.00	Consensus Forecasts 4.00
European Central Bank – Narginal Lending Facility Rate	4.50	September 12, 2024	4.25	4.25
European Central Bank – Deposit Facility Rate	3.75	September 12, 2024	3.50	3.50
Bank of England – Bank Rate	5.00	September 19, 2024	5.00	5.00
Swiss National Bank – Sight Deposit Rate	1.25	September 26, 2024	1.00	1.00
Central Bank of Russia – One-Week Auction Rate	18.00	September 13, 2024	18.00	18.00
Sweden Riksbank – Repo Rate	3.75	September 25, 2024	3.50	3.50
Norges Bank – Deposit Rate	4.50	September 19, 2024	4.50	4.50
Central Bank of Turkey – Benchmark Repo Rate	50.00	September 19, 2024	50.00	50.00

ASIA PACIFIC

Rate	Current Rate	Next Meeting	Scotia's Forecasts	Consensus Forecasts
Bank of Japan – Policy Rate	0.25	September 20, 2024	0.25	0.25
Reserve Bank of Australia – Cash Rate Target	4.35	September 24, 2024	4.35	4.35
Reserve Bank of New Zealand – Cash Rate	5.25	October 8, 2024	5.25	5.25
People's Bank of China – 1-Year Medium-Term Lending Facility Rate	2.30	August 25, 2024	2.30	2.30
Reserve Bank of India – Repo Rate	6.50	October 9, 2024	6.50	6.50
Bank of Korea – Base Rate	3.50	October 11, 2024	3.50	3.50
Bank of Thailand – Repo Rate	2.50	October 16, 2024	2.50	2.50
Bank Negara Malaysia – Overnight Policy Rate	3.00	September 5, 2024	3.00	3.00
Bank Indonesia – BI-Rate	6.25	September 18, 2024	6.25	6.25
Central Bank of Philippines – Overnight Borrowing Rate	6.25	October 17, 2024	6.25	6.25

LATIN AMERICA

<u>Rate</u>	Current Rate	Next Meeting	Scotia's Forecasts	Consensus Forecasts
Banco Central do Brasil – Selic Rate	10.50	September 18, 2024	10.50	10.50
Banco Central de Chile – Overnight Rate	5.75	September 3, 2024	5.50	5.50
Banco de la República de Colombia – Lending Rate	10.75	September 30, 2024	10.00	10.00
Banco Central de Reserva del Perú – Reference Rate	5.50	September 12, 2024	N/A	N/A

AFRICA

Rate	Current Rate	Next Meeting	Scotia's Forecasts	Consensus Forecasts
South African Reserve Bank – Repo Rate	8.25	September 19, 2024	8.25	8.25

Sources: Bloomberg, Scotiabank Economics.

This report has been prepared by Scotiabank Economics as a resource for the clients of Scotiabank. Opinions, estimates and projections contained herein are our own as of the date hereof and are subject to change without notice. The information and opinions contained herein have been compiled or arrived at from sources believed reliable but no representation or warranty, express or implied, is made as to their accuracy or completeness. Neither Scotiabank nor any of its officers, directors, partners, employees or affiliates accepts any liability whatsoever for any direct or consequential loss arising from any use of this report or its contents.

These reports are provided to you for informational purposes only. This report is not, and is not constructed as, an offer to sell or solicitation of any offer to buy any financial instrument, nor shall this report be construed as an opinion as to whether you should enter into any swap or trading strategy involving a swap or any other transaction. The information contained in this report is not intended to be, and does not constitute, a recommendation of a swap or trading strategy involving a swap within the meaning of U.S. Commodity Futures Trading Commission Regulation 23.434 and Appendix A thereto. This material is not intended to be individually tailored to your needs or characteristics and should not be viewed as a "call to action" or suggestion that you enter into a swap or trading strategy involving a swap or any other transaction. Scotiabank may engage in transactions in a manner inconsistent with the views discussed this report and may have positions, or be in the process of acquiring or disposing of positions, referred to in this report.

Scotiabank, its affiliates and any of their respective officers, directors and employees may from time to time take positions in currencies, act as managers, co-managers or underwriters of a public offering or act as principals or agents, deal in, own or act as market makers or advisors, brokers or commercial and/or investment bankers in relation to securities or related derivatives. As a result of these actions, Scotiabank may receive remuneration. All Scotiabank products and services are subject to the terms of applicable agreements and local regulations. Officers, directors and employees of Scotiabank and its affiliates may serve as directors of corporations.

Any securities discussed in this report may not be suitable for all investors. Scotiabank recommends that investors independently evaluate any issuer and security discussed in this report, and consult with any advisors they deem necessary prior to making any investment.

This report and all information, opinions and conclusions contained in it are protected by copyright. This information may not be reproduced without the prior express written consent of Scotiabank.

™ Trademark of The Bank of Nova Scotia. Used under license, where applicable.

Scotiabank, together with "Global Banking and Markets", is a marketing name for the global corporate and investment banking and capital markets businesses of The Bank of Nova Scotia and certain of its affiliates in the countries where they operate, including; Scotiabank Europe plc; Scotiabank (Ireland) Designated Activity Company; Scotiabank Inverlat S.A., Institución de Banca Múltiple, Grupo Financiero Scotiabank Inverlat, Scotia Inverlat Derivados S.A. de C.V. – all members of the Scotiabank group and authorized users of the Scotiabank mark. The Bank of Nova Scotia is incorporated in Canada with limited liability and is authorised and regulated by the Office of the Superintendent of Financial Institutions Canada. The Bank of Nova Scotia is authorized by the UK Prudential Regulation Authority and is subject to regulation by the UK Financial Conduct Authority and limited regulation by the UK Prudential Regulation Authority are available from us on request. Scotiabank Europe plc is authorized by the UK Prudential Regulation Authority and regulated by the UK Financial Conduct Authority and Regulation Authority.

Scotiabank Inverlat, S.A., Scotia Inverlat Casa de Bolsa, S.A. de C.V., Grupo Financiero Scotiabank Inverlat, and Scotia Inverlat Derivados, S.A. de C.V., are each authorized and regulated by the Mexican financial authorities.

Not all products and services are offered in all jurisdictions. Services described are available in jurisdictions where permitted by law.